

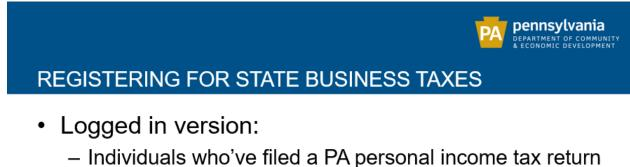
**Purpose**: Use this guide to apply for Pennsylvania business tax accounts (e.g., Sales, Use, and Hotel Occupancy Tax, Corporate Net Income, Employer Withholding, Unemployment Compensation, etc.), using the Department of Revenue's myPATH system. **NOTE:** For additional assistance with signing up, filing returns/payments, and updating information in myPATH, visit the Department of Revenue's <u>myPATH Video Tutorials</u> webpage.



#### Step 1: Go to https://mypath.pa.gov.



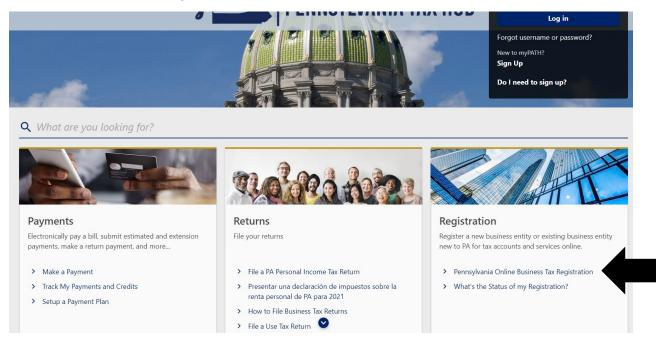
**Step 2**: Determine if you should use the "Logged In," or "Non-Logged In," version of the registration. **NOTE**: You must use the correct version of the registration, based on the criteria below, or you will not be able to complete the registration.



- Individuals who've filed a PA personal income tax return
   AND registering as a sole proprietorship.
- Businesses with existing PA business tax accounts.
- Non-logged in version:
  - Individuals who've never filed a PA personal income tax return.
  - Businesses without existing PA business tax accounts.



**Step 3:** For the non-logged in version, scroll down and click *Pennsylvania Online Business Tax Registration* in the Registration panel.



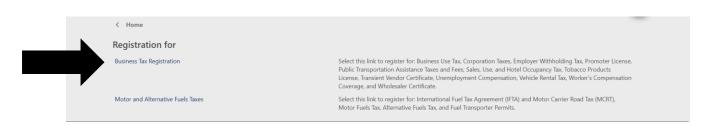
**Step 3:** For the logged in version, sign in with your existing username and password, or click *Sign Up* to create a new myPATH account. **NOTE**: When signing up for a new account, individuals and businesses with existing tax accounts will need to verify their information using a valid ID number (SSN, FEIN, PATH ID, Revenue ID) and one of the following:

- 1. A return line-item amount on the specified tax type. The return must be one of the last 5 returns in the last 2 years; or,
- 2. A payment amount on the specified tax type. The payment must be one of the last 5 payments in the last 2 years, excluding payments newer than 15 days; or,
- 3. PATH Letter ID; or,
- 4. Online Business Registration Confirmation Code.

Once logged in, click *More…* in the menu options and then click *Register New Business Tax Accounts*.



Step 4: Click Business Tax Registration.



**Step 5**: Review the tax accounts listed on the page to determine if you are required to register. Click *Next*. **NOTE**: If you do **NOT** need any of the tax accounts listed you do **NOT** need to complete this form.

When should I register?	What do I need to register?
A new entity that is not registered with the Department of Revenue should use this service to register for the following taxes. Important: This includes a new entity that is acquiring all or part of an existing entity or an existing entity that has been assigned a new EIN by the Internal Revenue Service. If the business entity or individual are already registered to use myPATH, login to myPATH and use the add a tax feature. This includes individuals registered for myPATH for personal income tax purposes looking to register a business as a sole proprietorship for business taxes. • Business Use Tax • Consumer Fireworks Tax • Corporation Taxes • Employer Withholding Tax, Other Withholding • Promoter License • Public Transportation Assistance Taxes and Fees • Sales, Use, & Hotel Occupancy Tax • Tobacco Products License • Transient Vendor Certificate • Unemployment Compensation • Vehicle Rental Tax • Workers Compensation Coverage Registering corporations must also contact the <u>PA Department of State</u> to secure corporate taxes. Associations and individuals desiring to do business in Pennsylvania may have to apply to the Secretary of the Commonwealth for authority to conduct business, incorporate taxes. Associations and individuals desiring to do business in Pennsylvania may have to apply to the Secretary of the Commonwealth for authority to conduct busines, incorporate, organize or file an assumed or fictitious name through the Bureau of Corporations and Charitable Organizations of the Department of State. For more information, visit the <u>Department of State</u> . To register with the PA Department of State, use <u>PENN File</u> .	<ul> <li>In order to complete this business tax registration, you will need: <ul> <li>The legal name of the business</li> <li>The name by which the business is doing business as (commonly known as, trading as, also known as), if applicable</li> <li>The Employer Identification number (EIN) issued by the Internal Revenue Service, if applicable. Additional information on obtaining an EIN can be found at <u>IRS.gov</u></li> <li>Department of State Entity Number, if applicable</li> <li>The business addresses and contact information</li> <li>Banking information for Tobacco Products License fees, if applicable</li> <li>The name(s), home address(es) and Social Security Number or Individual Taxpayer Identification Number of the owners/officers/other responsible parties.</li> </ul> </li> <li>Note: if you would like to save this registration and will return to complete it at a later time, select the Save Draft. Your application will be saved for 30 business days.</li> </ul> <b>What to expect once my application is submitted</b> . You will be able to file and pay taxes online once the application is processed. If you already have an Unemployment Compensation tax account, and are attempting to register to file and pay UC taxes electronically via the intermet, please visit the Department of Labor & Industry's UCMS homepage. Although the PA Department of Revenue and the PA Department of Labor & Industry share this application, Unemployment Compensation accounts are issued and administered by the PA Department of Labor and Industry by calling (866) 403-6163 or by e-mail at UC-News@pa.gov. <ul> <li>For information on Workers' Compensation, contact the DLI by calling (717) 783-5421 or by e-mail at ra-li-bwc-helpline@pa.gov.</li> </ul>
How do I add additional taxes, reactivate taxes or services, add establishments and make demographic updates to an	
existing customer?	Resources
Existing customers can access these services by logging into myPATH.	Revenue Home PA Business One Stop Shop PA Department of Labor & Industry PA Department of State
Cancel Save Draft	Previous Next >



**Step 6:** Complete the required fields and click *Next* to proceed through the form until completion. **NOTE:** Required fields are denoted by a red asterisk (\*).

nen business neg	istration Options								
ennsylvania Or egistration	nline Busines	Тах	<b>\$0.00</b> Amount Due						
ennsylvania Onlin	e Business Tax F	egistration							
Overview		Demographics						 	 
Business Entit	y Informatio	1							
Legal form *									
Required	~								
ls the business entity or	ganized for profit or n	an-profit?							
Nonprofit	Profit								
						federal income tax	*		
Has your business recei	ved a determination fr	om the Internal Revenu	ie Services (IRS) th	nat this corporat	ion is exempt from		. (		
Has your business recei	ved a determination fr Yes	om the Internal Revenu	ue Services (IRS) th	nat this corporat	ion is exempt from				
No		om the Internal Revenu	ue Services (IRS) th	nat this corporat	ion is exempt from		.4		
No ID type		om the Internal Revent	ue Services (IRS) th	nat this corporat	ion is exempt from		3		
No D type * Required	Yes	om the Internal Revent	ue Services (IRS) th	hat this corporat	ion is exempt from		1		
No ID type * Required	Yes	om the Internal Revenu	ue Services (IRS) th	hat this corporat	ion is exempt from		1		
	Yes ~	om the Internal Reven.	ue Services (IRS) th	at this corporat	ion is exempt from		đ		